

# 5485C HIGH-TEMPERATURE VELOCITY TRANSDUCER

# **Installation Manual**



2-PIN CONNECTOR VERSION (requires mating Model 4850-XXXX cable)



FIXED ARMORED CABLE VERSION















#### **OVERVIEW**

The Metrix 5485C High-Temperature Velocity Sensor is suitable for use in temperatures up to 375°C. It is designed for gas turbines and other machinery with high surface temperatures where a velocity signal is desired. The sensor's moving-coil design requires no external power as it self-generates a signal proportional to vibration velocity.

#### **FEATURES**

- Self generating, no power required
- · Stainless Steel Housing
- Zero friction infinite analog resolution

#### **APPLICATIONS**

- · Large industrial gas turbines
- Furnace fan monitoring

## **HAZARDOUS AREAS**

UL intrinsically safe for Class 1, Div. 1, Grps (A-D); Non-incendive for Class 1, Div. 2, Grps. (A-D). CSA intrinsically safe for: Class 1, Div. 1, Grps (A-D); ATEX/IECEX intrinsically safe for: EEX ia IIC T1-T6 Ga.



#### INSTALLATION

The sensitive axis of the transducer can be oriented in any direction. To ensure clean response to high frequency vibrations, the transducer must be securely mounted to a flat machined surface using four #6 (or 3mm) socket head screws. If a bracket is required, it should be of rigid construction to prevent spurious mechanical resonances in the pass band.

#### WIRING

In ordinary, nonhazardous locations the transducer should be wired according to Page 4 (drawing 7623, Sheet 2).

In hazardous locations the wiring method depends upon the area classification.

- In Class I, Div 1, Groups A, B, C & D or IEC Zone 0, Group IIC hazardous locations, the transducer may be connected through a zener diode safety barrier to the safe area receiver in accordance with Page 5 (drawing 7623, Sheet 3).
- 2. In Class I, Div 2, Groups A, B, C & D locations the transducer may be wired as in (1), or it can be wired without a safety barrier if wired in accordance with Page 6 (drawing 8096).

# ATEX/IECEX INPUT ENTITY PARAMETERS

- U<sub>i</sub>= 28v
- I<sub>i</sub>= 120mA
- **P**<sub>.</sub>= 625 mW
- **C** = 0
- L = 0.88mH max.

## SPECIFIC CONDITIONS OF USE

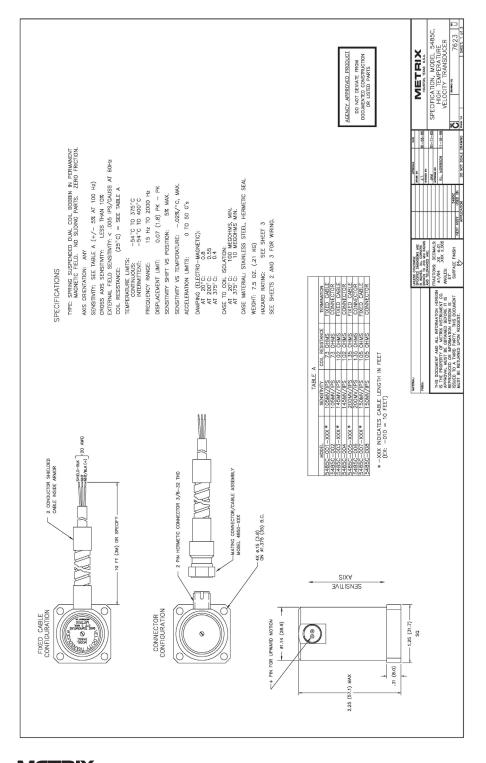
In order to ensure temperature classification and safety, the power supply must adhere to the following:

- **U**<sub>0</sub> ≤ 28V
- I<sub>o</sub>≤ 120mA
- **P** ≤ 0.625W

The temperature classifications and ambient temperature range can vary as follows:

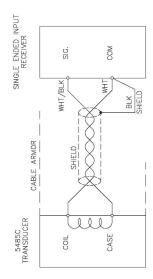
Max. Low Ambient Temp.	Max. High Ambient Temp.	Temp. Classification
-54°C	45°C	Т6
	60°C	T5
	95°C	T4
	160°C	T3
	260°C	T2
	375°C	T1

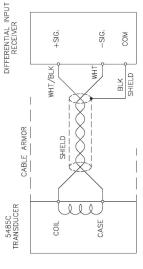


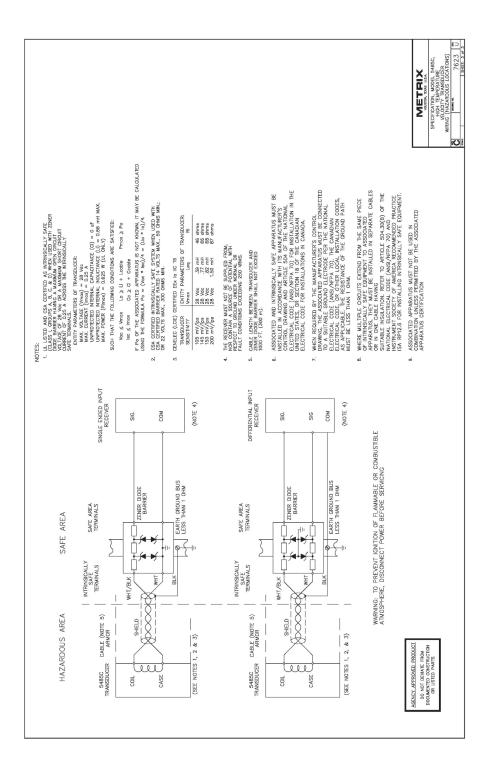




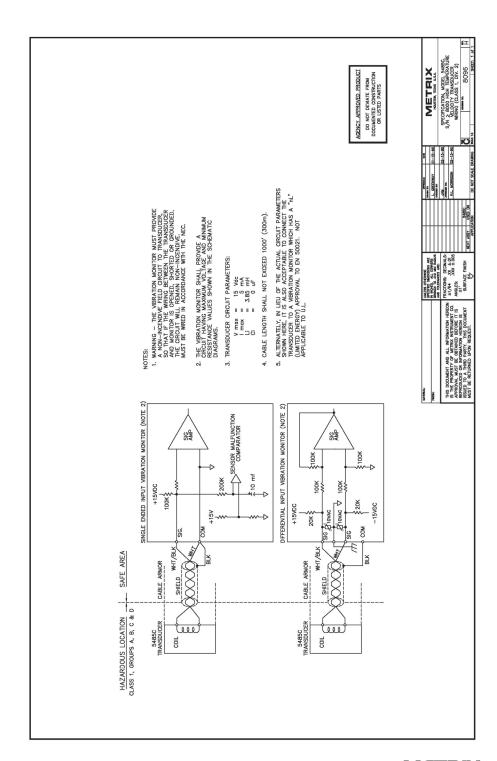
SPECIFICATION, MODEL 5485C, HIGH TEMPERATURE VELOCITY TRANSDUCER WRING (ORDINARY LOCATIONS) METAIX HOUSTON, TEANS LUSA AGENCY APPROVED PRODUCT DO NOT DEVIATE FROM DOCUMENTED CONSTRUCTION OR LISTED PARTS













## SENSOR VERIFICATION CALIBRATION PROCEDURE

Mount the 5485C on a shaker table and verify the RMS output per table below.

CALIBRATION VERIFICATION TABLE 1 ips peak @ 150Hz			
Calibrated Sensitivity mV/in/s	Calibrated Sensitivity mV/mm/s	RMS Output mV Min/Max.	
105	4.14	67/81	
145	5.71	93/112	
150	5.91	95/167	
200	7.87	127/156	

The test should be performed on a NIST traceable shaker at 1 ips, 150Hz.

Metrix recommends that this procedure be performed every 3 years.

NOTE: Due to the difficulties of field sensor verification, the +/- 5% sensitivity specification is relaxed to +/- 10%. The sensor should be returned to Metrix, Houston, Texas for metrology verification of factory calibration.



#### ENVIRONMENTAL INFORMATION



This electronic equipment was manufactured according to high quality standards to ensure safe and reliable operation when used as intended. Due to its nature, this equipment may contain small quantities of substances known to be hazardous to the environment or to human health if released into the environment. For this reason, Waste Electrical and Electronic Equipment (commonly known as WEEE) should never be disposed of in the public waste stream. The

"Crossed-Out Waste Bin" label affixed to this product is a reminder to dispose of this product in accordance with local WEEE regulations. If you have questions about the disposal process, please contact Metrix Customer Service.

info@metrixvibration.com www.metrixvibration.com 8824 Fallbrook Dr. Houston, TX 77064, USA Tel: 1.281.940.1802 • Fax: 1.713.559.9421

