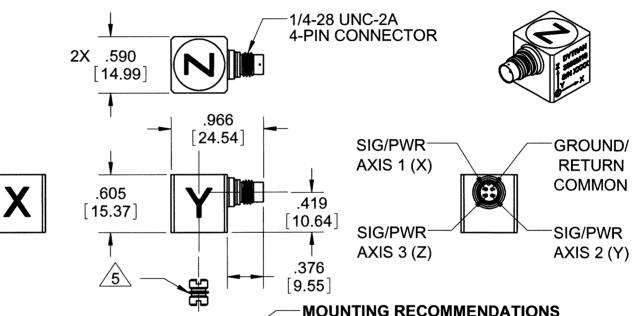
PROPRIETARY AND CONFIDENTIAL THE INFORMATION CONTAINED IN THIS DRAWING IS THE SOLE PROPERTY OF DYTRAN INSTRUMENTS INC. ANY REPRODUCTION IN PART OR AS A WHOLE WITHOUT THE WRITTEN PERMISSION OF DYTRAN INSTRUMENTS, INC. IS PROHIBITED

		REVISIONS			
REV	ECN	BY/DATE	CHK	APPR	
В	5783	SEE ECN	JS 02/16/09	DV	ANS
С	15119	UPDATED WEIGHT, CONNECTOR DIMENSIONS.	KG 06/07/19	*	7



MODEL 6200 (SUPPLIED)



3. HOUSING/CONNECTOR MATERIAL: TITANIUM

BREAK SHARP EDGES .005 TO .010.

ABBREVIATIONS PER MIL-STD-12

MACHINED FILLET RADII .005 TO .015. WELDING SYMBOLS PER AWS A2.4.

- 2. ARROWS INDICATE DIRECTIONS OF ACCELERATION FOR POSITIVE OUTPUT
- WEIGHT 15 GRAMS, MAX.

NOTES: UNLESS OTHERWISE SPECIFIED

INTERPRET DIM & TOL PER ASME Y14.5M - 1994. REMOVE BURRS COUNTERSINK INTERNAL THDS 90° TO MAJOR DIA. CHAM EXT THDS 45° TO MINOR DIA. THD LENGTHS AND DEPTHS ARE FOR MIN FULL THDS. USED ON NEXT ASSY THDS PER MIL-S-7742. **APPLICATION** DIMENSIONS APPLY AFTER FINISHING. THIRD ANGLE PROJECTION ALL MACHINED SURFACES. \ TOTAL RUNOUT WITHIN .005.

UNLESS OTHERWISE SPECIFIED: DIMENSIONS ARE IN INCHES. DIMENSIONS IN BRACKETS [] ARE IN MILLIMETERS TOLERANCES ARE:

 MATERIAL
 APPROVALS
 DATE

 ORIG
 JS
 05/12/08

 FINISH
 CHK
 CES
 05/21/08

 APP
 DV
 05/21/08

 DO NOT SCALE DRAWING
 APP
 DV

CONTRACT NO.

DYTRANII INSTRUMENTS, INC.

MASTER

Chatsworth, QNLY IF IN RED

OUTLINE/INSTALLATION DRAWING, MODEL 3093M18

PREPARE A MOUNTING SURFACE \emptyset .70 [\emptyset 17.78], FLAT TO .001 TIR,

AREA OF CONTACT REQUIRED

DRILL AND TAP 10-32 UNF-2B ▼ .150

MOUNTING TORQUE 10-12 LB-IN. FOR BEST FREQUENCY RESPONSE MAXIMUM

SIZE	cage code 2W033		DWG. I	NO.	127-	3093M18	REV C
SCALI	F· 2·1		SOLIDW	/ORK	S	SHEET 1 OF	= 1

MODEL NUMBER 3093M18

PERFORMANCE SPECIFICATION

DOC NO.
PS3093M18

Accelerometer, Triaxial, IEPE

SI

REV H, ECN 15119, 06/07/19



- TEDS FEATURE
- HERMETICALLY SEALED
- STUD MOUNTED

ENGLISH

		ENG	LISH		SI
PHYSICAL					
Weight		0.525	oz	15.0	grams
Connector [1]	Type	4-pin, 1/4-28		4-pin, 1/4-28	3
	Material	Ti-6 AL-4V		Ti-6 AL-4V	
Housing	Material	Ti-6 AL-4V		Ti-6 AL-4V	
•	Isolation	Case Isolated		Case Isolated	
Sensing Element	Material	Ceramic		Ceramic	
3	Mode	Shear		Shear	
	Mode	Orical		Sileai	
PERFORMANCE					
Sensitivity, +15-10% [2]		10	mV/g	1.02	mV/m/s^2
Acceleration Range		500	Gpeak	4905.00	m/s^2 peak
Frequency Range, ±5%		0.7-5000	Hz	0.7-5000	Hz
Resonance Frequency, Nom.		30	kHz	30	kHz
Linearity [3]		1	%F.S.	1	%F.S.
Transverse Sensitivity Max		6	%	6	%
Noise floor		0.0015	Grms	0.015	m/s^2 rms
Spectral Noise	1Hz	90	μGrms/sqr(Hz)	883	μm/s^2 rms/sqr(H
opeonal Holoo	10Hz	40	μGrms/sqr(Hz)	392	μm/s^2 rms/sqr(H
	100Hz	5	μGrms/sqr(Hz)	49	μm/s^2 rms/sqr(H
	1000Hz	3	μGrms/sqr(Hz)	29	µm/s^2 rms/sqr(H
	1000Hz	2	μGrms/sqr(Hz)	19.6	µm/s^2 rms/sqr(H
ELECTRICAL	10000112		μΟιπιο/οφι(π2)	13.0	μπ/3 2 ππ3/34ι(π
Supply Current Range [4]		2 to 20	mA	2 to 20	mA
Compliance Voltage Range		+18 to +30	VDC	+18 to +30	VDC
Output Impedance, Typ.		100	Ω	100	Ω
Output Bias Voltage		11 - 13	VDC	11 - 13	VDC
Discharge Time Constant		0.5 to 1.5	sec	0.5 to 1.5	sec
Electical Isolation, Min.		10	GΩ	10	GΩ
END/IDONIMENTAL					
ENVIRONMENTAL Shock Max		5000	a nle	49050	m/s^2
Vibration Max			g pk		
		3000	g pk	29430	m/s^2
Temperature Range (<3% Devi	+50 to +100	°F	+10 to +38	°C	
Operating Temperature	-60 to +250	°F	-51 to +121	°C	
TEDS Operating Temperature	-40 to +185	°F	-40 to +85	°C	
Seal		Hermetic	10	Hermetic	
Magnetic Sensitivity at 100 Gau	0.00007	g/Gauss	0.0006867	m/s^2/Gauss	

g/με

IEEE 1451.4

T	<u>hi</u> s	<u>s f</u>	am	ily	а	lso	inc	luc	<u>les:</u>	

Model	Sensitivity (mV/g)	Range (Gpeak)	Resolution (Grms)	Oper. Temp(°F)	TC

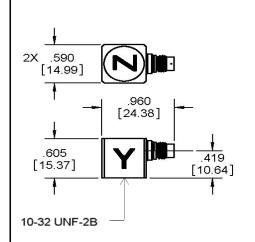
Please, refer to the performance specifications of the products in this family for detailed description

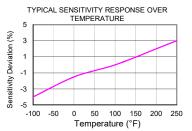
Supplied Accessories:

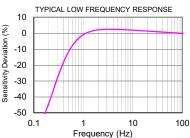
- 1) Model 6200 Mounting Stud
- 2) Accredited Calibration Certificate (ISO 17025)

Notes

- [1] Glass to Metal Seal connector. Mates with Dytran cable Model 6811AXX or 6824AXX (XX=length in feet)
- [2] Measured At 100 Hz, 1 Grms per ISA RP 37.2
- [3] Linearity is % of specified full scale (or any less full-scale range), zero-based best fit straight line method.
- [4] Do Not Apply Power To This Device Without Current Limiting, 20mA Max, To Do So Will Destroy The Integral IC Amplifier
- [5] In the interest of constant product improvement, we reserve the rights to change the specifications without notice. It is the customer's responsibility to validate that a particular product with the properties described in the product specification is suitable for use in a particular application. Parameters provided in datasheets and / or specifications may vary in different applications and performance may vary overtime. All operating parameters, including typical parameters, must be validated for each customer application by the customer's technical experts.







Units on the line drawing are in inches, units in brackets are in millimeters. Refer to 127-3093M18 for more information.



Base Strain Sensitivity

TEDS Feature

m/s^2/με

0.4905

IEEE 1451.4